9660

Pilot operated Ductile Iron Pressure Reducing Valve



Via Circonvallazione, 10 13018 Valduggia (VC), Italy Tel: +39 0163 47891 Fax: +39 0163 47895 www.vironline.com



Ductile Iron pressure reducing valve Flanged PN16 Max pressure reduction ratio 3:1 Downstream setting pressure range from 2,0bar to 11,0bar Operation with pilot valve to stabilize the pressure independent of the flow rate Coating with minimum thickness of 150µm

PN16

Free of CE marking (cat. according to Art. 4.3 Dir. 2014/68/EU)

Working conditions:

- Suitable for: water, 0°C to +60°C
- Not suitable for: gases group 1 & 2, liquids group 1 (Dir. 2014/68/EU)

PARTLIST

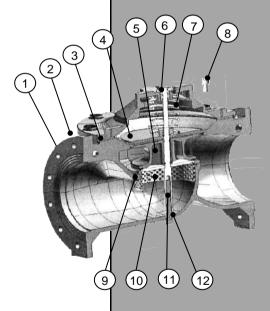
N.	Part	Material	Norm
1	Body and Cover	Ductile Iron	GGG40
2	Coating	Epoxy-polyester	-
3	Diaphragm	NBR Nylon reinforced	-
4	Upper Disc	Epoxy coated steel	-
5	Spacer	Epoxy coated GS	-
6	Upper Guide	Brass	-
7	Spring	Steel	AISI 304
8	Bolts	Steel	-
9	Seat	Steel	AISI 304
10	Retainer	Epoxy coated steel	AISI 304
11	Stem	Steel	AISI 304
12	Lower Guide	Steel	AISI 304

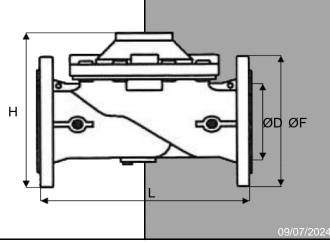
DIMENSIONS

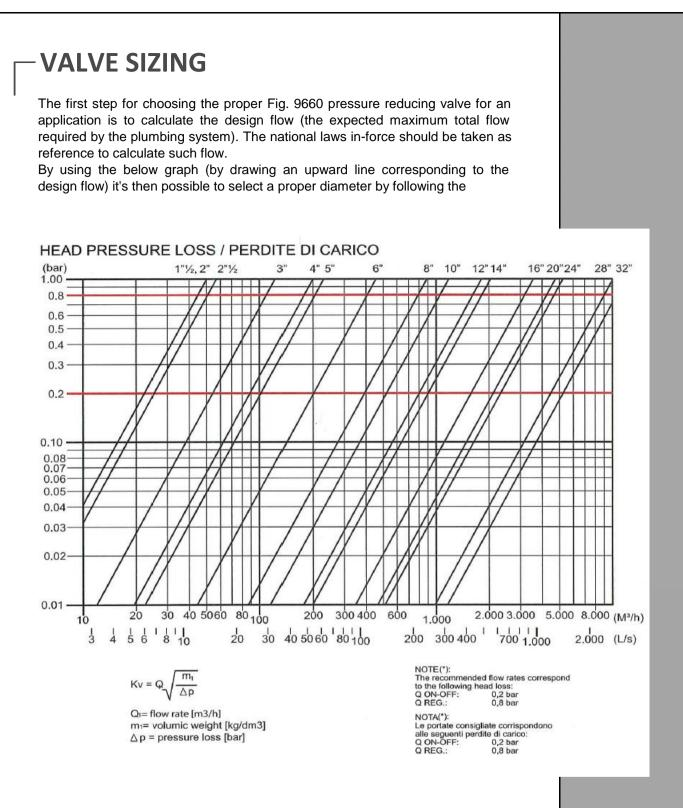
DN	ØD [mm]	ØF [mm]	H [mm]	L [mm]	Flow ¹ [m ³ /h]	Weight [kg]
50	125	165	195	230	22	17
65	145	185	205	290	26	20
80	160	200	270	310	37	33
100	180	220	290	350	58	35
125	210	250	320	400	86	48
150	240	285	390	480	125	80
200	295	340	460	600	195	180
250	355	405	495	730	415	200
300	410	460	700	850	720	460

 1 Suggested flow rate with Δp =0,2bar, max flow rate is about double the indicated value.









The Fig. 9660 pressure reducing valves have a Max pressure reduction ratio of 3:1, meaning they can reduce the inlet pressure up to 3 times without generating cavitation.

Cavitation is responsible for a quick wear out of the internal components of the pressure reducer and must therefore be avoided.

